DOHaD and EDCs: Past, Present and Future

Jerry Heindel, Ph.D.

Program on Endocrine Disruption Strategies,

Commonweal

The Disease Paradigm:

Developmental Origins of Health and Disease (DOHaD)

A bad start...lasts a lifetime!

- The environment during development.. stress, nutrition, environmental exposures, infections and drugs:
 - Alters epigenetic programming of cell and tissue differentiation (via alteration in growth factor and hormone concentrations).
 - Alter gene expression and/or protein regulation, numbers of cells and/or cell location. ("functional changes").
 - "Functional" changes lead to a tissue that "looks" normal but is metabolically abnormal, permanently altering how it functions.
 - Changes persist throughout life.
 - Programming changes lead to increased susceptibility to disease across the lifespan.



DOHaD and EDCs: Phase I

2008

Focus on:

- Animal models.
- Development as the developmental window.
- Molecular mechanisms/epigenetics...methylation focus.
- Separate focus on EDCs and nutrition and stress.
- Focus on neurodevelopmental and reproductive diseases.

DOHAD and EDCs: Phase II

2018

- New Sensitive Windows of Exposure
- New Diseases
- New Tissues
- New Chemicals
- Expanded Epigenetic Mechanisms

DOHaD has gone viral!

Preconception Window of Sensitivity

Lancet. 2018 May 5;391(10132):1830-1841. doi: 10.1016/S0140-6736(18)30311-8. Epub 2018 Apr 16.

Before the beginning: nutrition and lifestyle in the preconception period and its importance for Stephenson J¹, Heslehurst N², Hall J³, Schoenaker DAJM⁴, Hutchinson J⁵, Cade JE⁵, Poston L⁶, Barrett G³, Crozier SR⁷, Barker M⁸, Kumaran K⁹, Yajnik future health.

Environ Int. 2018 May 8;117:139-145. doi: 10.1016/j.envint.2018.05.003. [Epub ahead of print] CS¹⁰, Baird J⁸, Mishra GD⁴.

Associations of female exposure to bisphenol A with fecundability: Evidence from a

preconception cohort study.

Wang B¹, Zhou W¹, Zhu W¹, Chen L¹, Wang W¹, Tian Y¹, Shen L², Zhang J³; Shanghai Birth Cohort Study.

Curr Epidemiol Rep. 2017 Mar;4(1):46-55. doi: 10.1007/s40471-017-0098-8. Epub 2017 Jan 11.

Horm Behav. 2017 Oct 4. pii: S0018-506X(17)30246-5. doi: 10.1016/j.yhbeh.2017.09.017. [Epub ahead of print]

Effects of maternal or paternal bisphenol A exposure on offspring behavior.

Harris EP1, Allardice HA1, Schenk AK2, Rissman EF3.

Methods Mol Biol. 2018;1735:207-220. doi: 10.1007/978-1-4939-7614-0_11.

Environ Epigenet. 2018 Apr 26;4(2):dvy007. doi: 10.1093/eep/dvy007. eCollection 2018 Apr.

POHaD: why we should study future fathers.

Soubry A¹. Mol Cell Endocrinol. 2016 Nov 5;435:2-6. doi: 10.1016/j.mce.2016.07.002. Epub 2016 Jul 5.

Maternal obesity and prenatal programming.

Elshenawy S¹, Simmons R².

Investigation of Paternal Programming of Breast Cancer Risk in Female Offspring in Rodent Models.

Fontelles CC^{1,2}, da Cruz RS², Hilakivi-Clarke L², de Assis S², Ong TP³.

Fathers Matter: Why It's Time to Consider the Impact of Paternal Environmental Exposures on Children's Health.

Reprod Toxicol. 2017 Dec;74:174-180. doi: 10.1016

Braun JM1, Messerlian C2, Hauser R2,3.

Preconception exposure to dietary levels of genistein affects female reproductive outcomes.

Patel S1, Hartman JA2, Helferich WG3, Flaws JA4.

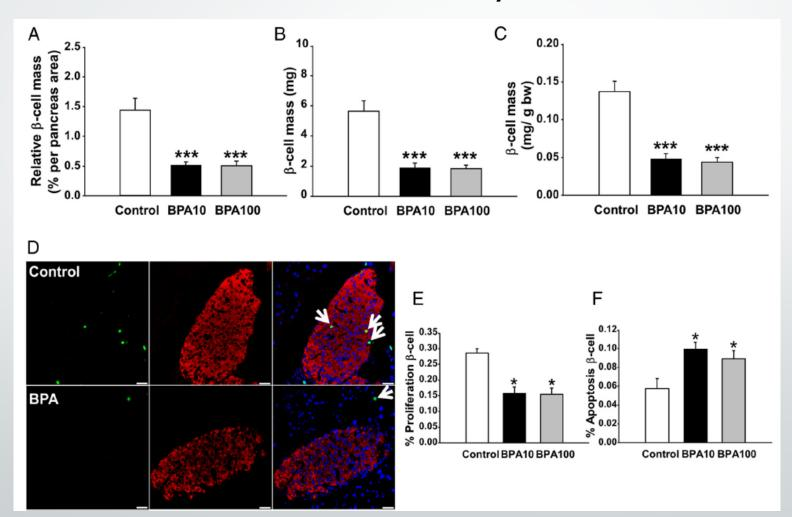
Aust J Prim Health. 2017 Apr;23(1):61-65. doi: 10.1071/PY16004.

Preconception weight management: an untapped area of women's health.

McPhie S1, Skouteris H1, Millar L2, Olsson C1, Campbell K3, van der Pligt P3, Dodd J4, Hill B1.

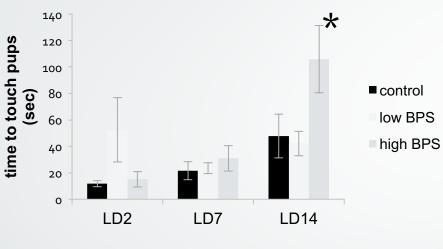
Pregnancy as a Sensitive Window for the Mother:

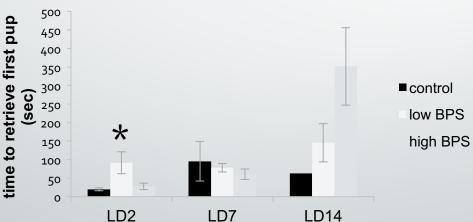
Pancreatic Beta Cell Mass is Decreased in BPA Treated Mothers 7 Months after Delivery



Angel Nadal, 2015, 2016

Pregnancy as a Sensitive Window for the Mother: Xenoestrogens Alter Some Aspects of Maternal Behavior After Pregnancy





Pups well retrieved to nest



Pups scattered in cage, not retrieved



Focus on Number of Windows of Susceptibility... and Their Interaction

In utero

Neonatal

Early Childhood

Epigenetic control of development

Preconception

Pre-Puberty

Puberty

Adult

Pregnancy

Pregnancy (mother)

Aged

How many windows, what are they?

What is the mechanism of sensitive windows outside of development?

How do windows interact over the lifespan?

Transgenerational Inheritance:

It is a real... and potentially VERY important Window!

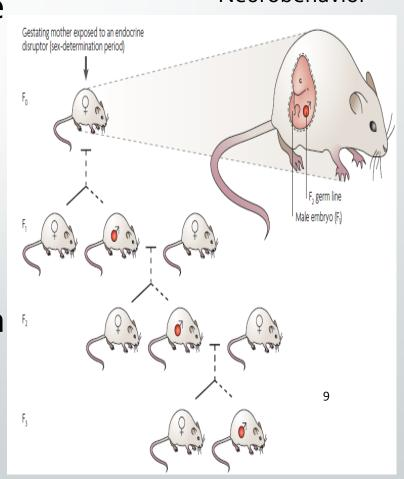
- Vinclozolin
- Methoxychlor
- BPA
- Phthalate (DEHP)
- BPA plus phthalates (DEHP plus DBP)
- Dioxin
- Jet fuel 8
- Permethrin plus DEET
- DDT
- TBT
- Cocaine
- Arsenite or DEHP (c.elegans)
- Atrazine
- Nutritional deprivation

In human terms....Expose pregnant mother to chemical

Effects of chemicals shows up in children,

and also in grandchildren and greatgrandchildren!

Obesity
Reproduction
Neurobehavior



Bad News: Transgenerational Inheritance

(pregnancy)



(pregnancy)

Your children

(pregnancy)

continues

You

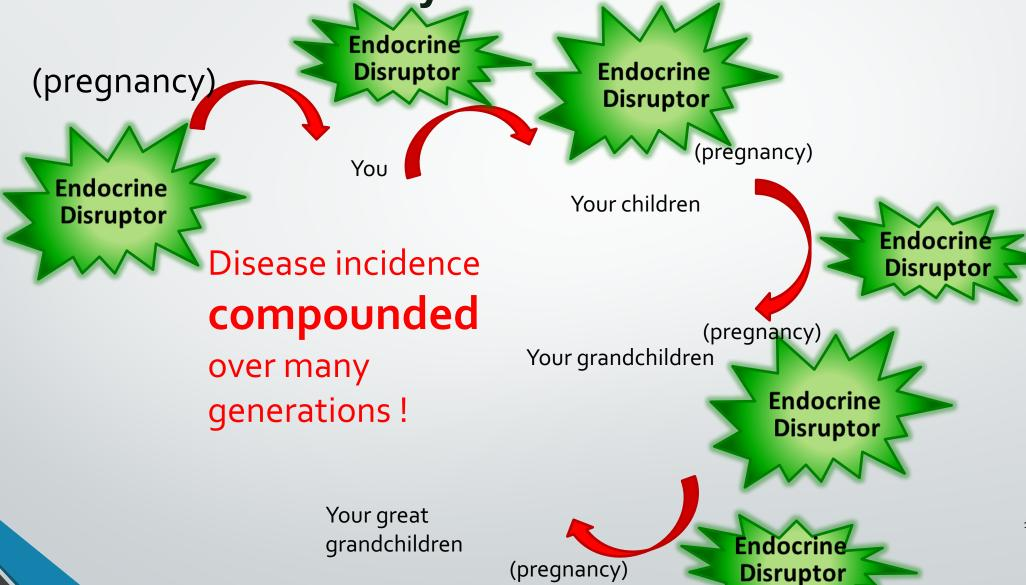
over many generations! Your grandchildren



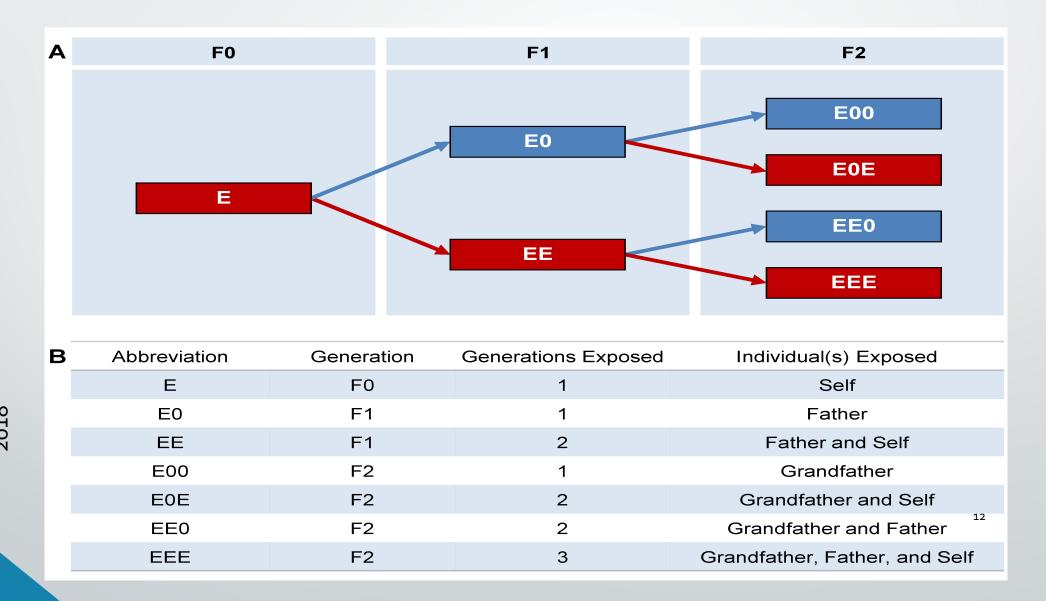
(pregnancy)

Your great grandchildren

Transgenerational Inheritance and Sustainability of the human race...

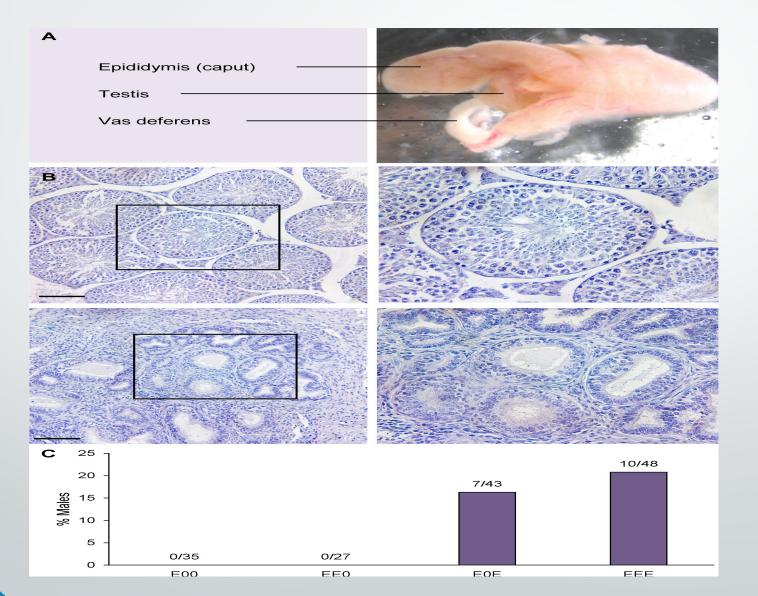


A New Multigenerational Exposure Paradigm



T S Horan et al Plos Genetics, 2018

Fibrotic, Infertile Testis After Multiple Generations of Estrogenic Exposure



Phenotypes increased in severity with successive generations of neonatal estrogen exposure.

Tegan S Horan et al Plos Genetics

Time to Focus on Multiple Interacting Windows of Sensitivity and Stressors and Interacting Stressors

- In utero exposure...assess as adults.
- In utero exposure...assess both offspring as adults and mothers after pregnancy.
- In utero plus neonatal exposure.
- In utero and neonatal plus adult exposure (same or different chemical, or diet).
- Preconception exposure.
- Preconception plus in utero exposure(same or different chemical or diet or stress).
- Preconception plus in utero/neonatal and adult exposure (same or different chemical or diet or stress).
- In utero exposure... mate over generations with additional exposure for each generation in utero (plus or minus additional adult exposures).

New Disease Focus: Obesity, Diabetes, Fatty Liver, Metabolic Syndrome

- The obesity and EDC field is ~10 years old.
- Significant research progress on the role of environmental chemicals in obesity, type 2 diabetes, and aspects of metabolic syndrome.
- Researchers have identified:
 - Chemicals of concern (>40)
 - Sexually dimorphic differences
 - Epigenetic mechanisms
 - Metabolism disruptors



Developmental Origins of Health and Disease and EDCs

Need more focus on:

- Other tissues ...bone, muscle, GI tract, adrenal, placenta, pineal.
- More diseases: psychiatric, neurodegenerative, immune, crohn's disease, gluten sensitivity...
- Examination of more chemicals as EDCs...same old-same old.
- Interaction of windows across the lifespan and generations.
- Interaction between chemicals, nutrition and stress...break down the silos.
- Intervention and prevention strategies.
- Better integration of animal and human data....chemicals, diseases, endpoints.
- Improved communication of the importance of both the developmental origins of both health and disease...impact policy, physicians and community.

Nothing in Disease Etiology Makes Sense Except in the Light of Altered Tissue Programming!

Thank You

jerryheindel@gmail.com

edcstrategies@commonweal.org